



The FAM (Flexible Axis Meter) - The new concept in design and construction of water meters, is revolutionizing residential metering. Along with a 360° installation range and choice of connection methods, FAM offers maximum performance in a design that complies with or exceeds accuracy, operating, design and material requirements of leading standards like AWWA and others.



Applications

For domestic and Sub metering installations

Available Sizes

3/4"

Standards

AWWA

Features

- The FAM flow tube can be installed horizontally, vertically or at any angle in between. Regardless of the angle in between, the measuring chamber remains horizontally. Allows easy installation without re-plumbing, making sub metering retrofit affordable in many previously impractical installations.
- Choice of connectors to further simplify installation, the FAM flow tube can be installed either with threaded or solder-joint connections.
- The FAM flow tube is supplied with a dualpurpose plug that allows water flow through the line for flushing or system pressure testing.
- When it's time for meter installation, just unscrew the plug and replace it with the measuring unit.
- Electronic Reading Compatible: EV, all DIALOG registers including the Dialog3G wireless register.

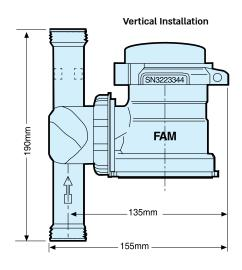
Technical Specifications

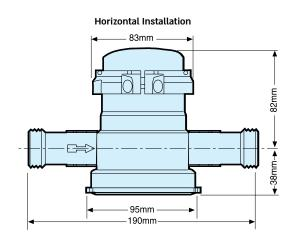
Maximum Working Pressure	10 bar				
Maximum Working Temperature	50°C				
Body	Reinforced nylon				
Flow tube	Corrosion proof copper alloy Alternative superior plastic material				
Coupling threads	BSP, NPT				

FAM-March 16

Model FAM Flexible Axis Meter

Dimensions

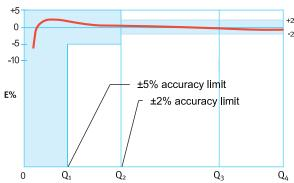




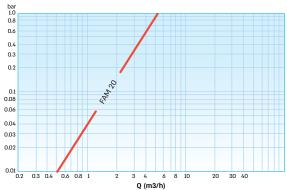
Performance data:

Model	Nominal size (inch)	Qmax Maximum flowrate	Qn Nominal Flowrate	Qt Transitional Flowrate	Qmin Minimum Flowrate	Maximum register capacity	Smallest readable unit (liter)	Accuracy between Qmax & Qt	Accuracy between Qt & Qmin
		(m3/h)	(m3/h)	(l/h)	(l/h)	(m3)			
FAM20	3/4	5	2.5	200	50	10 ⁵	0.1	±2%	±5%

Accuracy Curve



Head Loss Curve



Installation Requirements

Multi angle installation



Vertical Installation



Diagonal Installation



