

The R10 and R10 Turbo are part of the Nelson Rotator® family of sprinklers.

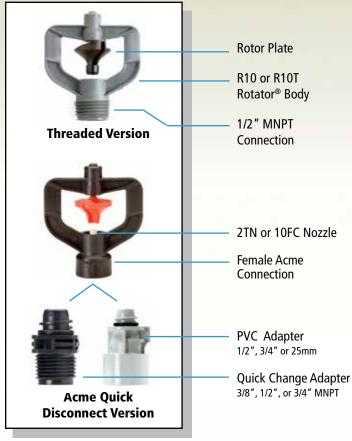
MALSON IRRIGATION CORPORATION



No other



R10 & R10 Turbo Components



agricultural sprinkler matches the dependability

Ultra Reliable Low-Volume Sprinklers

Filling the need for small, low-volume sprinklers that perform reliably in the mid-range between micro and a regular size sprinkler, Nelson **R10** and **R10 Turbo (R10T)** Rotators are right on target. Incorporating the same proven, patented drive principle and advanced sprinkler technology used in other Nelson Rotators, the R10 and R10T are making their mark in a wide variety of orchard and field irrigation applications.



A special motor (brake) design in the R10 Turbo Rotators has more resistance to maximize radius, reliability, and uniformity.

Nelson 2TN Nozzle

- ullet long wear and high accuracy
- · color-coded for easy identification
- easy change snap in or out design



For durability, dependability and doing a better job of uniform water application, the choice is simple. Nelson R10 and R10 Turbo.



and durability of the R10 and R10 Turbo.

CROP APPLICATIONS



Overhead cooling for tree crops.

Under canopy irrigation for tree crops.



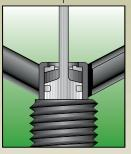


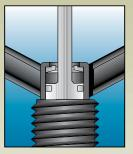
For irrigation of field crops. The R10T Rotator[®] is used as part of a portable irrigation system that utilizes polyethylene pipe for laterals in combination with the Nelson FT5 feedtube assembly.



R 10 NOZZLE OPTIONS AND FLOW REGULATION







10FC with high pressure

10FC with low pressure

Nelson 10FC Flow Control Nozzle

The 10FC nozzles illustrated above are operating at the same flow. As pressure increases, the flexible flow washers reduce the orifice opening size and emit a constant flow over a wide range of pressure. They assure uniform application of water throughout your crop.

10FC nozzle and 2TN nozzle flow rates with changes in pressure



Why use Flow Control Nozzles?

constant flow over a range of pressure

- increases field uniformity
 - low cost, high value



Flow control nozzles (10FC) are an excellent low cost option when system pressure ranges between 25-50 PSI (1.7-3.4 BAR). When system pressure differences are more extreme the Nelson Mini Regulator or Mini Regulator Drain Check are ideal products.

Mini Regulator (MR), Mini Regulator Drain Check (MRDC) and Mini Drain Check (MDC)

The Mini Regulator and Mini Regulator Drain Check increase the potential to conserve water when the pressure is maintained at or above the nominal rating of the regulator. Every sprinkler in a system delivers exactly the same flow, droplet size, and distribution uniformity. The MR and MRDC are available in 30, 35, 40, 45, or 50 PSI (2.0, 2.4, 2.8, 3.1 or 3.4 BAR) nominal pressures.

The Drain Check feature (available in the MRDC and MDC) eliminates sprinkler drizzle during shut down and start up. The Mini Drain Check is available in 20 and 35 PSI (1.4-2.4 BAR) options.

MR, MRDC & MDC Connection Options									
Inlet Outlet									
Female Acme, ½" MNPT, ½" FNPT	Male Acme, ½" MNPT								



R10 Plate/Nozzle Options and Flow Performance in GPM and LPH

Plate	Plate	R	ecommended	PSI						BAR						
Series	Options		Nozzles	25	30	35	40	45	50	1.75	2	2.25	2.5	2.75	3	3.25
P2	P2 9° Red Radius 18-20' (5.5-6.1 m) Stream Ht.14-23" (36-58 cm)		Lt. Blue #40 Lt. Purple #45	 .29	— .32	.28 .35	.30 .37	.32 .39	.34 .42	— 66.4	— 71.3	61.4 76.3	64.7 80.6	68.0 83.9	71.3 87.2	74.6 91.5
			Dk. Green #50	.36	.39	.43	.46	.48	.51	82.3	87.2	93.4	99.4	104	108	112
			.35 10FC	Within the recommended pressure range of 25-50 PSI (1.75-3.25 BAR), the .35 10 FC flow control nozzle is flow regulating within a flow range of no more than 0% greater and 10% less than the nominal flow of .35 GPM (79.5 LPH).												lating
P4	P4 9° White Radius 18-22' (5.5-6.7 m) Stream Ht. 14-24" (36-61 cm) P4 15° Orange Radius: 23-25' (7.0-7.6 m) Stream Ht. 40-50" (102-127 cm)	-	Dk. Green #50	—	-	.43	.46	.48	.51	—	—	93.4	99.4	104	108	112
			Lt. Yellow #55	.44	.48	.52	.55	.59	.62	101	107	114	120	125	131	137
			Lt. Red #60	.51	.56	.61	.65	.69	.73	117	125	133	141	147	154	161
			.50 10FC	Within the recommended pressure range of pressure range of 25-50 PSI (1.75-3.25 BAR), the .5 10 FC flow control nozzle is flow regulating within a flow range of no more than 0% greater and 10% less than the nominal flow of .5 GPM (114 LPH).												

R10 Turbo Plate/Nozzle Options and Flow Performance in GPM and LPH

Plate	Plate	Recomme	PSI						BAR							
Series	Options	Nozzles		25	30	35	40	45	50	1.75	2	2.25	2.5	2.75	3	3.25
P6	P6 9° Blue R.20-22' (6.1-6.7 m)	Gra	ay #65	.61	.67	.72	.77	.82	.86	140	150	158	166	175	183	190
	Stream Ht. 17-30" (43-76 cm)	White White	te #70	.70	.77	.83	.89	.94	1.00	160	172	182	192	202	210	219
	1	Dk. Blu	ıe #78	.88	.97	1.05	1.12	1.19	1.25	201	217	230	242	254	266	276
	P6 15° Purple	.75	10FC	Within the recommended pressure range of 25 to 50 PSI (1.75-3.25 BAR), the .75 10 FC flow control nozzle is flow regulating within a flow range of no more than 0% greater and 10% less than the nominal flow of .75 GPM (170 LPH).												
	R. 25-26' (7.6-7.9 m) Stream Ht. 33-49" (84-124 cm)	1.0	10FC	Within the recommended pressure range of 30 to 50 PSI (2-3.75 BAR), the 1.0 10 FC flow control nozzle is flow regulating within a flow range of no more than 0% greater and 10% less than the nominal flow of 1.0 GPM (227 LPH).												
	*															
P8	P8 15° Gold R. 26-30' (7.9-9.1 m) Stream Ht. 38-58" (97-147 cm)	Orang	je #86	1.07	1.17	1.27	1.36	1.45	1.53	245	261	278	294	308	323	337
		Purp	le #94	1.27	1.39	1.50	1.61	1.70	1.80	290	311	329	347	365	380	396
		Yellow	ı #102	1.50	1.64	1.78	1.90	2.02	2.13	343	366	389	411	431	451	469
	P8 24° Brown	1.25	10FC	Within the recommended pressure range of 30 to 50 PSI (2-3.75 BAR), the 1.25 10 FC flow control nozzle is flow regulating within a flow range of no more than 3.5% greater and 8% less than the nominal flow of 1.25 GPM (284 LPH).												
	R. 27-33' (8.2-10.1 m) Stream Ht. 64-99"	1.5 10 FC Within the recommended pressure range of 30 to 50 PSI (2-3.75 BAR), the 1.5 10 FC flow control n within a flow range of no more than 3.5% greater and 8% less than the nominal flow of 1.5 GP														
	(163-251 cm)	Dk. Blu for use with P8 24°		_	.97	1.05	1.12	1.19	1.25	_	217	230	242	254	266	276
	Image: 1.0 10FC for use with P8 24° plate only Within the recommended pressure range of 30 to 50 PSI (2-3.75 BAR), the 1.0 10 FC flow control nozzle is fl within a flow range of no more than 0% greater and 10% less than the nominal flow of 1.0 GPM (227 L											lating				

The performance data in this section has been recorded under ideal test conditions and may be adversely affected by poor hydraulic entrance conditions, slope, riser tilt, temperature, wind or other factors. **Always be sure to use the nozzle size that is recommended for the plate.** The operating pressure should be within the recommended range. Only the nozzle and plate combinations grouped together in the above chart are recommended. The absence of flow data on the above chart indicates the pressure is outside the recommended range.

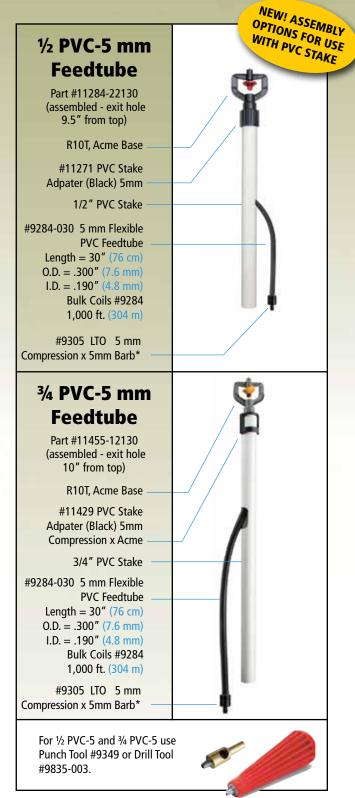
R 10 and R10 TURBO MOUNTING OPTIONS and ACCESSORIES

Nelson Rotator® Feedtube Assemblies

These versatile stake mounting options feature durable, UV and kink resistant flexible PVC tubing. Fast, simple installation. Easy nozzle cleaning — kink the tubing to stop the flow. Low cost, high value. 5 mm and 10 mm tubing options are available. See the Nelson Rotator[®] Feedtube Assemblies brochure for further details.







*An assembly of #9305 and #9284-030 can be ordered as #11283-030.


The image on the right depicts a male-threaded R10 on a female-threaded PVC adapter. The image on the left depicts the new ½ PVC-5 Feedtube Assembly with Nelson's PVC Stake Adapter. This fits directly onto a PVC Stake with Flexible PVC Feedtube running inside the pipe, connecting below to poly-tubing.




10 mm Feedtube Assemblies

The ³/₄ PVC-10, FT4 and FT5 Feedtube Assemblies all utilize 10 mm feedtube and connect R10 & R10 Turbo Rotators to polyethylene laterals. The ³/₄ PVC-10 is a heavy-duty option that prevents damage caused by equipment, workers and animals chewing on tubing.

The FT4 is for permanent connection while the FT5 has a quick connect and disconnect feature for portable lateral systems. Both assemblies are mounted with steel stakes. With the addition of collar #9195 to FT4 or FT5, they can be converted to mount on a 3/4" PVC stake.





Nelson R10 Stream Splitters

Choose from the Red, One-Sided Stream Splitter or the Blue, Two-Sided Stream Splitter depending on tree proximity. Simply snap on to the R10 Rotator and protect adjacent tree trunks by creating a small wedge shape in the wetted pattern. This helps keep tree trunks dry and reduces disease problems.



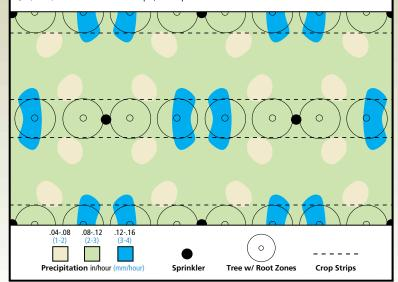




NELSON OVERLAP SOFTWARE

Overlap Color Contour Output (details of this typical example)										
Product: R10, P2 9° Red Plate, #50 2TN Nozzle		<u>cu</u>	DU	<u>sc</u>						
Spacing: 28 x 16' (8.5 x 4.9 m) triangular, Trees 7 x 16' (2.1 x 4.9 m)	Field ¹	88%	81%	1.3						
% Overlap: 91% Precipitation Rate: .10 in./hour (2.5 mm/hour)	Strips ¹	88%	84%	1.2						
Pressure: 40 PSI (2.8 BAR) Test#: 3012-NA	Trees ¹	88%	85%	1.2						

¹Uniformity is calculated for specific areas defined as Field, Strips, and Trees. Field includes everything, Strips are bands (for this example 6' (1.8 m) wide) that encompass the trees, and trees are circles (6' (1.8 m) in diameter for this example) that represent theoretical root zones.



Overlap

Nelson Overlap Computer Software Package (#3001) determines the nozzle size, pressure, and optimum sprinkler spacing for your irrigation system to achieve the highest possible uniformity. Complete performance information for the R10 and R10 Turbo (including radius, stream height, and Overlap color contours with CU, DU, SC and % overlap) is available from your Nelson dealer or the Nelson factory.

Nelson Low Angle Road Guard (Red)



Nelson High Angle Road Guard (Orange)



Road guards easily snap on to convert the R10 and R10 Turbo Rotators to part-circle operation (irrigates 200°). Cutting guides are provided at 10° increments to increase the amount of arc irrigated.



WARRANTY AND DISCLAIMER

Nelson R10 & R10 Turbo Rotators, Feedtube Assemblies, and accessories are warranted for one year from the date of original sale to be free of defective material and workmanship when used within the working specifications for which the products were designed and under normal use and service. The manufacturer assumes no responsibility for installation, removal or unauthorized repair of defective parts and the manufacturer will not be liable for any crop or other consequential damages resulting from any defects or breach of warranty. THIS WARRANTY IS EXPRESSLY IN LIEU OF ALL OTHER WARRANTIES, EXPRESS OR IMPLIED, INCLUDING THE WARRANTIES OF MARUANTIES OF MANUFACTURER. No agent, employee or representative of the manufacturer has authority to waive, alter or add to the provisions of this warranty not to make any representations or warranty not contained herein.

Rotator[®] is a registered trademark of Nelson Irrigation Corporation. Products in this brochure may be covered by one or more of the following U.S. Patent Numbers 4,796,811, 5,058,806, 5,297,737, 5,372,307, 5,823,580, 5,875,815, DES312,865, RE33,823 and other U.S. Patents pending or corresponding issued or pending foreign patents.

innovation in irrigation[™]

NELSON IRRIGATION CORPORATION 848 Airport Road, Walla Walla, WA 99362-2271, U.S.A. Tel: 509.525.7660 — Fax: 509.525.7907 info@nelsonirrigation.com — www.nelsonirrigation.com

NELSON IRRIGATION CORPORATION OF AUSTRALIA PTY LTD 35 Sudbury Street, Darra QLD 4074; P.O. Box 530, Sumner QLD 4074 Tel: +61 7 3715 8555 — Fax: +61 7 3715 8666 info@nelsonirrigation.com.au — www.nelsonirrigation.com.au